A Survey of Voter Attitudes in Pennsylvania

Field Dates: March 1-3 & 5-6, 2022



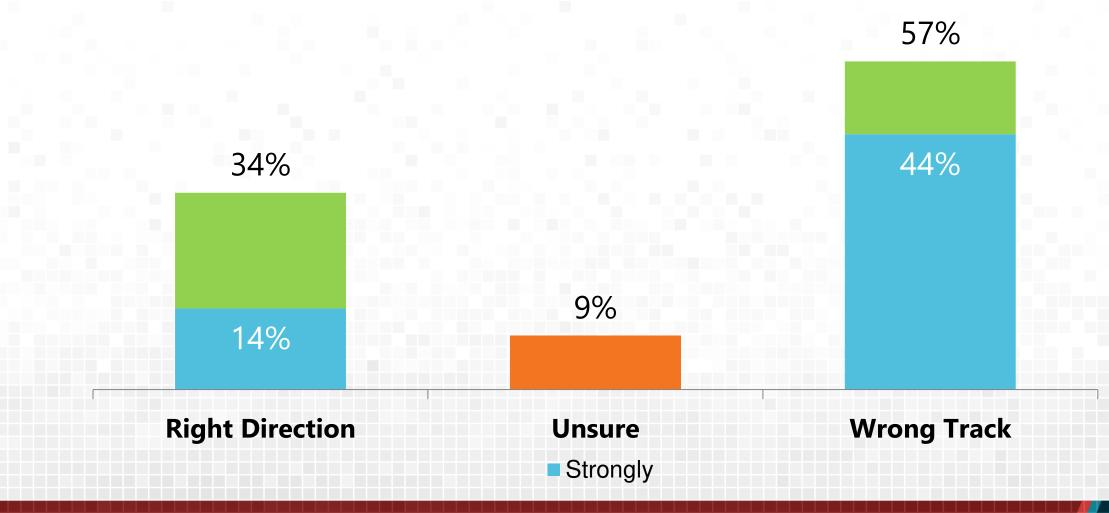
Methodology

- Survey was conducted March 1-3 and 5-6, 2022 among N=600 likely voters statewide.
- All interviews were conducted via live telephone contact.
- Quotas were used on age, gender, geography, and number of interviews via cell phone to ensure a representative sample.
- The margin of error for this sample is <u>+</u> 4.1% at the 95% confidence level.

Pennsylvania DMA

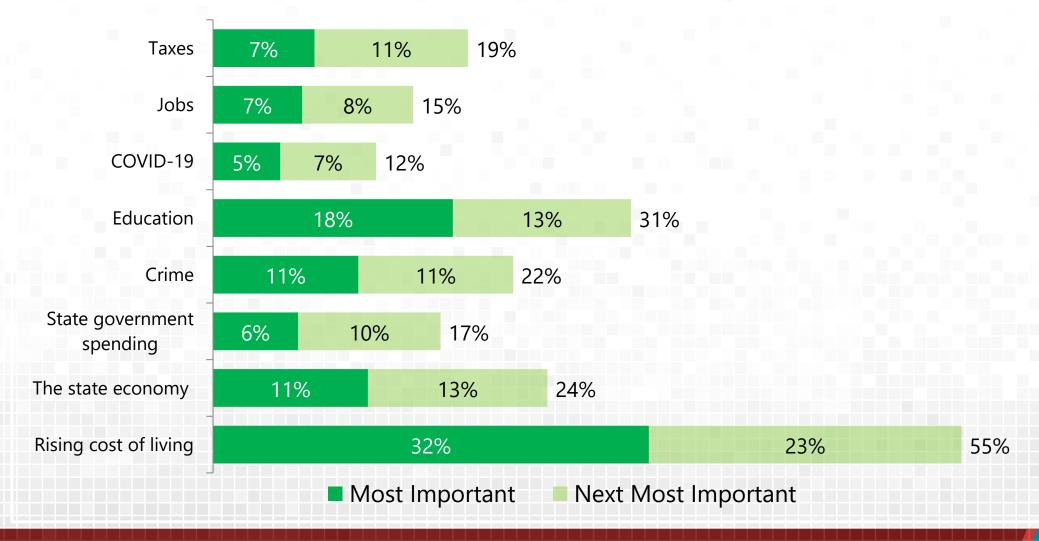


Do you feel things in Pennsylvania are going in the right direction, or do you feel things have gotten off on the wrong track?

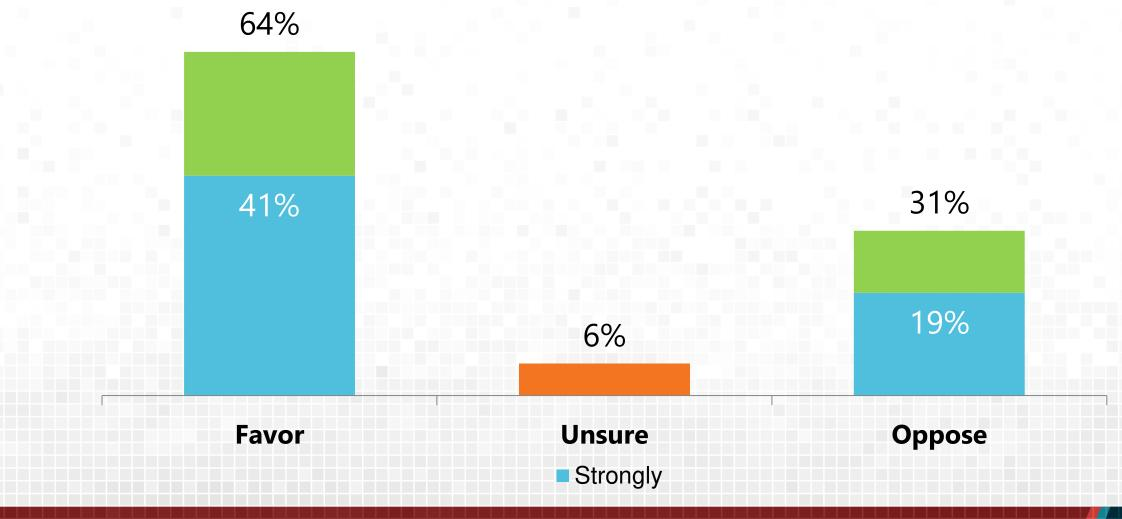


Now I would like to read you a list of issues that some people have said are important to them. Please listen as I read the list and tell me which <u>one</u> issue you think is <u>most</u> important to you personally.

(Next most asked if choice made in Q2, N=597, 99.5% of sample)



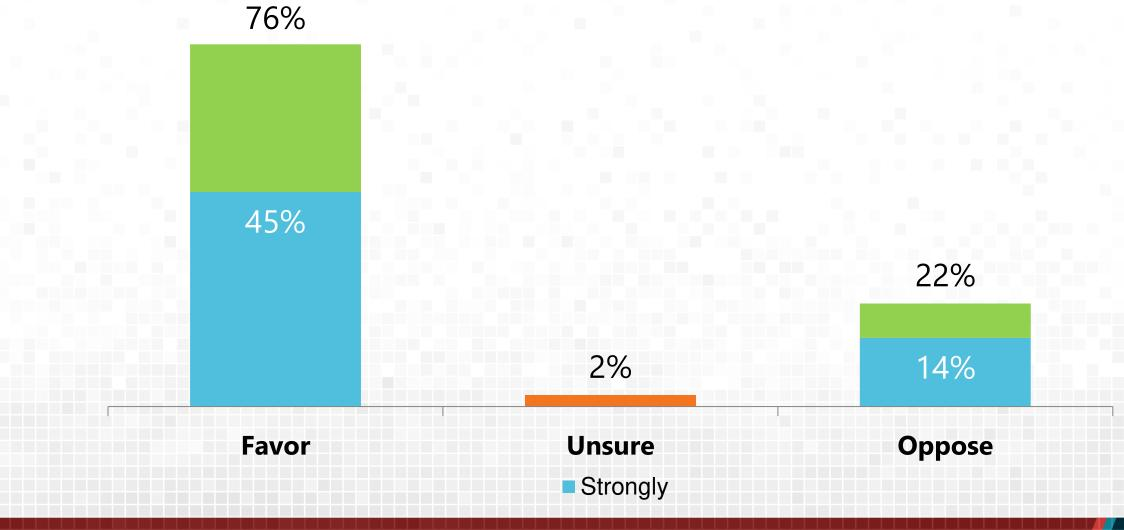
Do you favor or oppose a state constitutional amendment to end government retail sale of wine and spirits in the State of Pennsylvania?



Initial Ballot Table (Q5)

		Favor %	Oppose %	<u>Net</u> %	
Regist	ration	~		70	
	Republican	76	19	57	
	Independent	65	27	38	
Area	Democratic	53	42	11	
AlCa	Rural/small town	62	30	32	
	Urban	61	35	26	
	Suburban	68	27	41	
Union Household		61	25	26	
	Union Non-union	61 64	35 30	26 34	
	Non union	01	30	51	
Drinking Habits					
	Non-Drinkers	57	34	23	

Would you favor or oppose allowing places like beer distributors and grocery stores and convenience stores to sell pre-mixed and ready to drink cocktails since these stores already sell beer and wine?



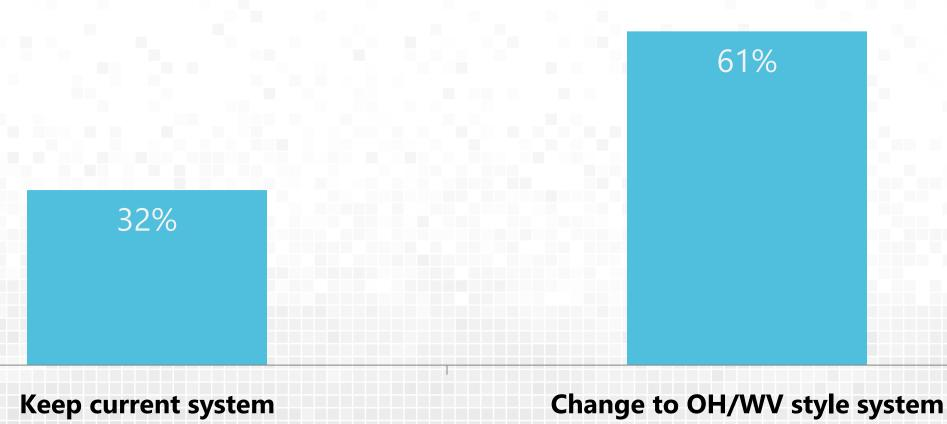
Initial Ballot Table (Q11)

		Favor %	Oppose %	Net %		
Registration						
	Republican	81	18	63		
	Independent	74	23	51		
	Democratic	73	25	48		
Area						
	Rural/small town	74	24	50		
	Urban	76	22	54		
	Suburban	80	19	61		
Union Household						
0111011	Union	81	18	63		
	Non-union	75	22	53		
Drinking Habits						
	Non-Drinkers	64	33	31		

Here are two statements people might make about changing the regulations on the sale and distribution of alcohol. Please tell me which <u>one</u> statement comes closest to your own view.

Some people say that the current system has gotten better over the years and things should remain as they are. I am worried privatization will mean higher prices, increased taxes, and lost jobs.

Other people say that Pennsylvania should follow the model of states like Ohio, West Virginia, and other states where the state distributes wine and spirits but allows private businesses to sell these products. This is the right system to maintain current tax revenues while also giving consumers more convenience and better choices.



Thematic Ballot Table (Q12)

		Keep %	<u>Change</u> %	Net %		
Registration						
	Republican	24	68	44		
	Independent	26	67	41		
	Democratic	41	52	11		
Area						
	Rural/small town	33	58	25		
	Urban	38	57	19		
	Suburban	29	65	36		
Union Household						
	Union	36	58	22		
	Non-union	31	61	30		
Drinkin	g Habits	07		4.6		
	Non-Drinkers	37	53	-16		

FINDINGS

- 64% favor or strongly favor a state constitutional amendment to end government retail sale of wine and spirits in the State of Pennsylvania
- 76% favor or strongly favor allowing beer distributors and grocery/convenience stores to sell pre-mixed and ready-to-drink cocktails
- 61% believe systems like in Ohio and West Virginia where the state distributes wine and spirits but allows private businesses to sell these products – is the right system