# (2018 – 2021) U.S. Spirits Exports Declined Due to Retaliatory Tariffs

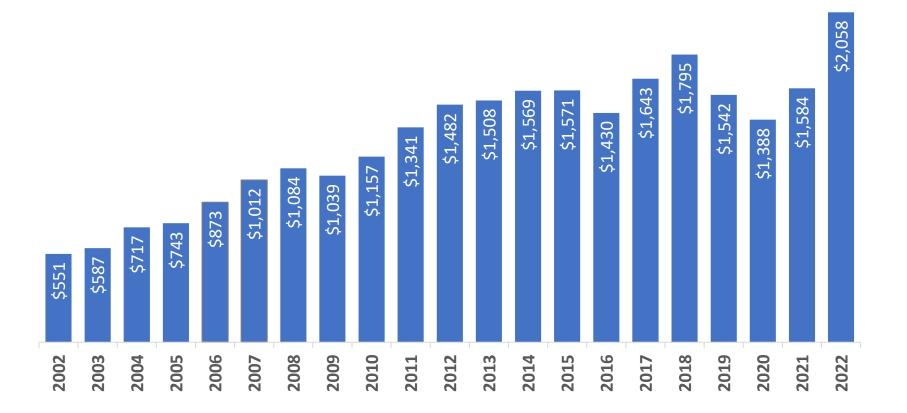




# The U.S. Spirits Exports nearly quadrupled over the last two decades

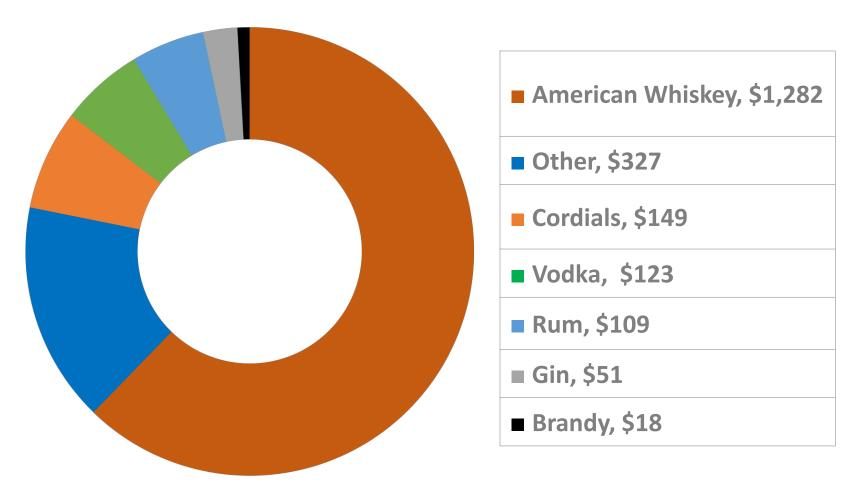


## From \$551 million in 2002 to \$2.1 billion in 2022



# American Whiskey accounted for 62% of total spirits exports in 2022

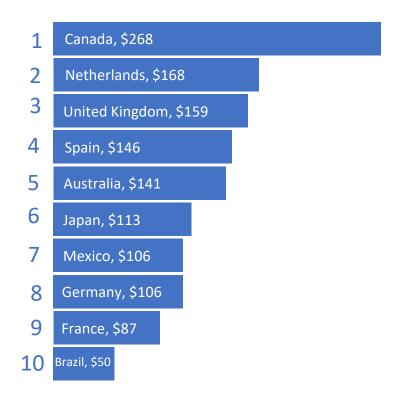




## **Top 10 Export Markets by Country 2022**



### In Millions Distilled Spirits



### **American Whiskey**

1	Netherlands, \$151	
2	Australia, \$117	
3	United Kingdom, \$112	
4	Germany, \$104	
5	Japan, \$102	
6	Spain, \$96	
7	Canada, \$80	
8	France, \$68	
9	UAE, \$41	
10	Poland, \$37	

#### Source: USITC.

\$703

# Top 5 Export Markets 2022

**Distilled Spirits** 

In Millions

American Whiskey





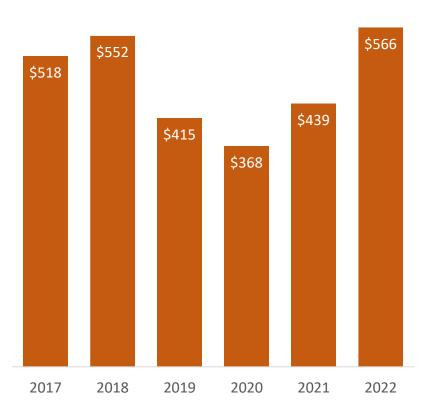


## **American Whiskey Exports**



## In Millions

### **To European Union**



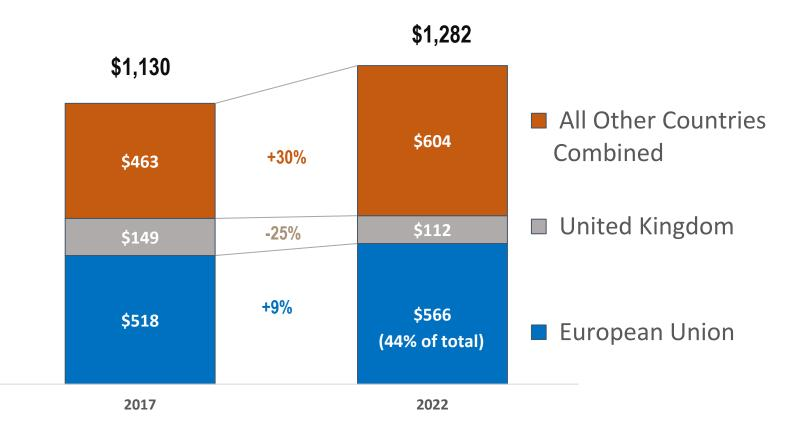
### **To United Kingdom**



Source: USITC.

American Whiskey exports to EU and UK have underperformed other countries since 2017





# Forty–four states exported distilled spirits in 2022



